

ANNUAL REPORT

# AuAg Essential Metals

### AuAg Essential Metals

ISIN A: SE0019175563
ISIN B: SE0019175589

CORP. ID. NO. 515603-2640

PERIOD 1 Jan 2023 - 31 Dec 2023

AIFM GROUP AB / AIFMGROUP.COM GREV TUREGATAN 20, STOCKHOLM LARMGATAN 50, KALMAR HOPPETS TORG 5, JÖNKÖPING



# Table of contents

Statement from the CEO	3
Administration report	4
Financial overview	6
Key figures	_
Income statement	9
Balance sheet	10
Accounting policies	11
Notes	
Signatures	



#### Statement from the CEO

#### Dear unit holders,

2023 is now behind us. It can be summed up as a tough year in which we have continued to face challenges that have affected the entire world, politically and economically. Despite several support packages for Ukraine and continued sanctions against Russia, the war is no closer to an end. During 2023, conflicts have also arisen in the Middle East, mainly between Israel and Hamas, which then spread. This resulted in the closure of freight routes. Meanwhile, Sweden is still yet to become an official member of NATO, pending Hungary's approval. Despite this, there has been a continued uptick in many of the world's stock markets. In Sweden, the OMXS30 has risen by 17.3 percent after a very strong end to the year. The US index S&P500 closed at the end of 2023 with a rise of a mammoth 24.2 percent, with technology companies performing especially well. This indicates that the stock markets have overlooked the current unrest and seem to have a certain optimism.

In Sweden, inflation fell towards the end of 2023 and CPIF now stands at 2.3 percent, which indicates that the central bank's interest rate hikes may have come to an end and that interest rate cuts can be expected in 2024. During the year, high interest rates and a weak economy have had a major impact on Swedish households and companies, which have had to cut back on consumption in order to survive. The Swedish krona weakened in early 2023, reaching a new low against the euro in June, but recovered towards the end of the year.

The global political situation continues to look bleak, with wars and conflicts still raging as we enter 2024. Sadly, we can probably expect these to continue for most of the year. Looking ahead to 2024, Sweden's economy looks set to avoid a deep recession and start growing next year. We hope that this, combined with interest rate cuts, will be a turning point for the economy.

We would like to thank our unit holders for their continued trust, and we hope that 2024 will be a year in which the world can unite and economies can recover.

Johan Björkholm



#### Administration report

The board and CEO of AIFM Capital AB, 556737-5562, hereby present their annual report for the period 1 January 2023 to 31 December 2023 for AuAg Essential Metals, 515603-2640.

#### SIGNIFICANT RISKS

As at the balance sheet date, the fund is exposed to the following risks: market risk, currency risk, liquidity risk, credit risk, interest rate risk, and equity risk. Market risk means that the entire market for an asset class is affected by the economic situation and world events, and that the prices and values of assets in that market will thereby be affected. Liquidity risk means the risk that a position cannot be unwound on time at a reasonable price. Liquidity describes the market's capacity for trading large asset items without affecting the price of the asset. Credit risk refers to the risk of an issuer or counterparty suspending payments. Interest rate risk means how the fund's value is affected if market interest rates rise or fall by one percentage point. Within the fund, there is an underlying interest rate risk in the fund's holdings in other funds. Equity risk means the risk of the fund falling in value as the result of a falling stock market. Currency risk means that the value of an investment may be affected by changes in exchange rates, which is especially important to be aware of when saving in funds that invest in other countries.

# PERSONNEL AND ORGANISATIONAL CHANGES

With regard to specially regulated personnel, two employees started their employment and two ended their employment during 2023. During the year, the company also changed the person responsible for the regulatory compliance role. Following the end of the financial year, Johan Björkholm took over as CEO of the company. Otherwise, there have been no personnel-related or organisational changes.

#### REMUNERATION

The company's fund management company is AIFM Capital AB. In addition to fund activities, the company conducts other related operations such as risk management services. The following information applies to all employees of AIFM Capital. Total fixed remuneration paid to employees amounts to 10,871,000 across 28 employees. Six of these started their employment and three ended their employment during 2023. No variable remuneration has been paid. For executive management and separately regulated personnel, fixed remuneration totals 6,723,000 across 16 employees. Two of these started their employment and two ended their employment during 2023. No variable remuneration has been paid. The calculations are based on salaries paid during the year, excluding social security contributions and pension provisions. The company has not paid any variable remuneration in any personnel category. The regulatory compliance function checks compliance with the remuneration policy and checks that the remuneration system complies with the policy on an annual basis.



#### FUND DEVELOPMENT

AuAg Essential Metals share class A and share class B decreased during the period 1 January 2023 to 31 December 2023 by 3.63% and 3.40% respectively. Fund assets increased over the period from SEK 0 million to SEK 89.24 million for share class A and from SEK 0 million to SEK 1.46 million for share class B. Net inflows and outflows during the period were SEK +95.03 million for share class A and SEK +1.65 million for share class B.

#### COMMENTS ON

#### **PERFORMANCE**

During the year, the fund's focus on global companies in the extraction and processing of essential metals has developed slightly worse than its benchmark index.

#### **DERIVATIVE**

#### INSTRUMENTS AND RISK

#### ASSESSMENT

According to the fund rules, the fund does not have the right to trade in derivative instruments.

#### ACTIVITY LEVEL

The fund's benchmark index is MSCI ACWI Metals and Mining Net Total Return Index (M1WD0MM) in each share class's investment currency. The index is relevant as the fund invests broadly without geographical limitation in securities in the metals and mining industry. The goal of the fund is to exceed its benchmark index. The investment process results in an active selection of individual shares in the fund.

The investment process results in an active selection of individual shares in the fund.

Tracking error over the past ten years. The fund launched in January 2023 and, since tracking error is calculated based on 24-month historic data, this measure will not be reported until 2025.

The tracking error shows how much the fund's return varies in relation to its benchmark index. This is calculated by measuring the difference between the return of the fund and the return of the benchmark index based on monthly data from the previous two years. The measure is calculated as the standard deviation for the difference in return. The higher the tracking error, the more the fund deviates from the benchmark index.



#### Financial overview

SHARE CLASS	FUND	UNIT	NO. OUTSTANDING	TOTAL	MIWD0MM,%
A - SEK	ASSETS	VALUE	SHARES	RETURN, %	
31 Dec 2023	89,244,497	96.37	926,044.63	-3.63	5.28

SHAF	RE CLASS B - EUR	FUND ASSETS	UNIT VALUE	NO. OUTSTANDING SHARES	TOTAL RETURN, %	MIWDOMM, % (EUR)
31 Dec 202	23	131,525	9.66	13,615.37	-3.40	5.39

Benchmark index: MSCI ACWI Metals and Mining Net Total Return Index (M1WD0MM). The funds have not paid any dividends since their inception.



#### Key figures

		SHARE CLASS A 31 Dec 2023	SHARE CLASS B 31 Dec 2023
		31 Dec 2023	31 Dec 2023
Risk and return measures			
Total risk, %	1)	*	*
Total risk for benchmark index, %	2)	*	*
Active risk, %	3)	*	*
Average annual returns over two years, %		*	*
Average annual returns over five years, %		*	*
Return since inception, %		-3.63	-3.40
Expenses			
Management fee, fixed %		1.40	1.40
Management fee, variable %		0.00	0.00
Transaction costs, SEK		281,128	75,119
Transaction costs, %		0.26	0.23
Information on annual fee, %		1.40	1.40
Turnover			
Turnover rate, multiples		0.19	0.19
Turnover through related securities companies		None	None
Initial funding fees and exit charge			
Initial funding fee, %		None	None
Exit charge, %		None	None
Management cost:			
For one-off deposit of SEK 10,000		139.27	139.40
For regular savings of SEK 100 per month		8.59	8.81



- 1) Total risk is stated as the standard deviation for the variations in the fund's total return. The information is based on monthly data and shall refer to the last 24 months.
- 2) Total risk is stated as the standard deviation for the variations in the index return. The information is based on monthly data and shall refer to the last 24 months.
- 3) Active risk is stated as the standard deviation for the variations in the difference in return between the fund and its benchmark index. The information is based on monthly data and shall refer to the last 24 months.
- \* As the fund was launched on 2 January 2023, this data is missing.



#### Income statement

AMOUNTS IN SEK	NOTE	1 Jan 2023 - 31 Dec 2023
Income and change in value		
Change in value of transferable securities		-5,950,991
Interest income		49,497
Dividends		1,132,816
Exchange rate gains and losses, net		-254,775
Total income and change in value		-5,023,454
Expenses		
Management costs		
Remuneration to the company that runs fund operations		-787,932
Remuneration to depositary		-149,073
Interest expenses		-7,461
Total expenses		-944,466
Performance for the year		-5,967,920



#### Balance sheet

AMOUNTS IN SEK	NOT	31 Dec 2023
	E	
Assets		
Transferable securities		88,080,364
Total financial instruments with a positive market value	1	88,080,364
Bank funds and other cash and cash equivalents		2,851,734
Prepaid expenses and accrued income		10,067
Total assets		90,942,165
Liabilities		
Accrued costs and prepaid income		-106,245
Other liabilities	2	-128,286
Total liabilities		-234,531
Fund assets	3	90,707,634



#### Accounting policies

Amounts in SEK unless otherwise stated.

#### GENERAL ACCOUNTING POLICIES

The fund adheres to the Swedish Act (2004:46) on mutual funds and the Swedish Financial Supervisory Authority's regulations (FFFS 2013:9) on mutual funds, and it also follows the Swedish Investment Fund Association's guidelines and guidance where applicable.

#### VALUATION RULES

The financial instruments, including the derivatives included in the fund, are valued at market value in the following order:

- The financial instruments that are traded in an active market must be valued at the latest price paid on the balance sheet date. If this is not a trading day, the last trading day before the balance sheet date is used.
- 2. If a financial instrument is not traded on an active market, the market value must be derived from information from similar transactions that have taken place under market conditions.
- 3. If methods 1 and 2 cannot be used or become misleading, the market value must be determined by an established valuation model for that market.

#### KEY FIGURES

The fund follows the Swedish Investment Fund Association's guidelines on the production of various key figures.



#### Notes

#### NOTE 1 – FINANCIAL INSTRUMENTS

 $As at 31 \ December \ 2023, the following financial instruments were held. \ Categories in accordance with FFFS \ 2013:9.$ 

AGNICO EAGLE MINES	CA0084741085	6,300	3,478,702	3.84
ALBEMARLE CORP	US0126531013	2,500	3,636,200	4.01
ALCOA UPSTREAM CORP	US0138721065	12,000	4,107,336	4.53
ANGLO AMERICAN PLC	GB00B1XZS820	11,600	2,930,290	3.23
ANTOFAGASTA PLC	GB0000456144	17,700	3,810,723	4.2
ARCADIUM LITHIUM PLC	AU0000305724	84,285	6,477,441	7.14
BHP GROUP LTD	US0886061086	5,500	3,782,222	4.17
BOLIDEN	SE0020050417	11,100	3,489,285	3.85
CAMECO	CA13321L1085	8,200	3,557,879	3.92
FRANCO NEVADA CORP	CA3518581051	2,500	2,788,811	3.07
FREEPORT-MCMORAN	US35671D8570	9,000	3,856,970	4.25
ILUKA RESOURCES	AU000000ILU1	58,000	2,624,324	2.89
IMPALA PLATINUM	ZAE000083648	69,000	3,462,437	3.82
IVANHOE MINES LTD	CA46579R1047	40,000	3,899,924	4.3
LIVENT CORP	US53814L1089	100	18,100	0.02
LUNDIN MINING	CA5503721063	50,000	4,112,371	4.53
LYNAS RARE EARTHS	AU000000LYC6	67,000	3,288,768	3.63
NEWMONT GOLDCORP	US6516391066	8,700	3,625,056	4
NORSK HYDRO	NO0005052605	53,500	3,584,382	3.95
NUCOR CORP	US6703461052	2,100	3,679,327	4.06
PAN AMERICAN SILVER	CA6979001089	21,600	3,550,913	3.91
RIO TINTO PLC	US7672041008	4,700	3,523,067	3.88
SSAB SVENSKT STÅL B	SE0000120669	50,000	3,858,000	4.25
TECK RESOURCES	CA8787422044	8,600	3,659,576	4.03
WHEATON PRECIOUS MET	CA9628791027	6,600	3,278,258	3.61
TOTAL CATEGORY 1			88,080,364	97.1
TOTAL SECURITIES			88,080,364	97.1
OTHER ASSETS AND LIABILITIES			2,627,270	2.9
FUND ASSETS			90,707,634	100

TOTAL SECURITIES		88,080,364	97.1
OTHER ASSETS AND LIABILITIES		2,627,270	2.9
FUND ASSETS		90.707.634	100



#### Categories in accordance with FFFS 2013:9

- Transferable securities admitted for trading on a regulated market or equivalent market outside of the EFA
- Other financial instruments admitted for trading on a regulated market or equivalent market outside of the EEA.
- 3. Transferable securities that are subject to regular trading in another market that is regulated and open to the public.
- 4. Other financial instruments that are subject to regular trading in another market that is regulated and open to the public.
- 5. Transferable securities that are intended to be admitted for trading on a regulated market or equivalent market outside of the EEA within one year of the date of issue.
- 6. Transferable securities that are intended to be subject to regular trading in another market that is regulated and open to the public within one year of the date of issue.
- 7. Other financial instruments.

#### NOTE 2 – OTHER LIABILITIES

	31 Dec 2023
Unpaid redemption	-128,286
Total other liabilities	-128,286

#### NOTE 3 – CHANGE IN FUND ASSETS

	1 Jan 2023 - 31 Jan 2023
Fund assets at the start of the year	0
Share issue (Share class A)	130,803,859
Share redemption (Share class A)	-35,778,170
Share issue (Share class B)	3,173,749
Share redemption (Share class B)	-1,523,883
Performance for the period in accordance with the income statement	-5,967,920
Fund assets at the end of the period	90,707,634



#### ESG INFORMATION APPENDIX IV SFDR

Template for the periodic disclosure for the financial products referred to in Article 8, paragraphs 1, 2, and 2a of Regulation (EU) 2019/2088 and Article 6, first paragraph of Regulation (EU) 2020/852

Product name: AuAg Essential Metals

Sustainable investment: an investment in an economic activity that contributes to an environmental or social objective, provided that the investment does not significantly harm any other environmental or social objective and that the investee companies follow good governance

practices.

The EU Taxonomy is a classification system laid down in Regulation (EU) 2020/852, which establishes a list of environmentally sustainable economic activities. The regulation does not lay down a list of socially sustainable economic activities. Sustainable investments with an environmental objective may or may not be aligned with the requirements in the Taxonomy.

### Environmental and/or social characteristics

Legal entity identifier: 515603-2640

Did this financial product have a sustai	nable investment objective?
Yes	No No
It made sustainable investments with an environmental objective:%  in economic activities that are considered to be environmentally sustainable under the EU Taxonomy in economic activities that are not considered to be environmentally sustainable under the EU Taxonomy	the promoted environmental and social characteristics and whilst it did not have a sustainable investment as its objective, 98% of its sustainable investments  had an environmental objective in economic activities that are considered to be environmentally sustainable under the EU Taxonomy  had an environmental objective in economic activities that are not considered to be environmentally sustainable under the EU Taxonomy  had a social objective
It made sustainable investments with a social objective:%	It promoted environmental and social characteristics, but did not make any sustainable investments

**Commented [A1]:** Det är omöjligt att få till grafiken med dessa filer

AIFM GROUP AB / AIFMGROUP.COM GREV TUREGATAN 20, STOCKHOLM LARMGATAN 50, KALMAR HOPPETS TORG 5, JÖNKÖPING

# aifm group



Sustainability indicators measure how the environmental or social characteristics promoted by the financial product are attained.

## To what extent were environmental and/or social characteristics promoted by this financial product met?

#### Promoted environmental and social characteristics:

- Corporate governance
- · Human capital
- Carbon dioxide own activities
- Emissions, wastewater, and waste
- Bribery and corruption
- Biodiversity and land use
- · Community relations
- Corporate ethics
- Labour market and safety
- Resource utilisation

#### What was the outcome of the sustainability indicators?

See the attached "Statement of primary negative consequences for sustainability factors" (AuAg Essential Metals\_12-31-2023\_datia\_pai\_statement\_swe). All ESG data is provided by Datia (third-party data provider).

... and compared to the previous periods?

H1 2023: See appendix "AuAg Essential Metals\_06-30-2023\_datia\_pai\_statement\_swe"

What were the objectives of the sustainable investments that the financial product partially made and how did the sustainable investment contribute to such objectives?

Environmental objectives:

- Climate change mitigation (Article 9, a)
- Transition to a circular economy (Article 9, d)
- Pollution prevention and control (Article 9, e)

The investment contributes to the above environmental objectives by facilitating the activities specified for each objective (Article 10 (1i), Article 13 (1l), Article 14 (1e) of EU 2020/852).

How did the sustainable investments that the financial product partially made not cause significant harm to any environmental or social sustainable investment objective?

The fund is an industry fund that invests at least 90% in companies involved in the extraction and processing of elements with a particular focus on industrial and new technology metals such as iron/steel, copper, aluminium, zinc, lead, tin, lithium, nickel, cobalt, uranium, titanium, dysprosium, praseodymium, neodymium, tellurium, scandium, gallium, iridium, silicon, terbium, germanium, molybdenum, indium, chromium, rhodium, rhenium, platinum, palladium, silver, and gold.

Mining companies play a key role in the world's transition to a more sustainable future. The metals extracted by the mining companies are crucial to the creation of the green technology of tomorrow. Gold, silver, platinum, palladium, copper, lithium, and several other metals are widely used in industry and are vital for the manufacture of batteries for electric vehicles, solar panels, and computers, among other things. Without these metals, it simply would not be possible to reach the world's shared climate goals.

The fund plays a part in the green transition by investing in carefully selected companies that are part of the solution.

The fund plays a p
AIFM GROUP AB / AIFMGROUP.COM
GREV TUREGATAN 20, STOCKHOLM
LARMGATAN 50, KALMAR
HOPPETS TORG 5, JÖNKÖPING

impacts are the most significant negative impacts of investment decisions on sustainability factors relating to environmental, social, and employee matters, respect for human rights, anti-

corruption, and anti-

bribery matters

Principal adverse



By investing in the companies that are best in class, excluding those that lag behind, and rewarding those that are working towards becoming more sustainable, we can create an even greater net effect for the world.

The investment does not cause significant harm to any environmentally or socially sustainable investment objective because mining is essential to the creation of a sustainable world. The metals and mining sector will be at the heart of enabling the green transition.

How were the indicators for adverse impacts on sustainability factors taken into account?

AuAg uses a third-party data provider, Datia, to measure and monitor developments regarding the negative impact on mandatory and selected PAIs as a basis for future investment decisions.

Were sustainable investments aligned with the OECD Guidelines for Multinational Enterprises and the UN Guiding Principles on Business and Human Rights? Description:

The investments are reviewed and assessed based on how they adhere to the principles and standards of good practice in accordance with applicable laws and internationally recognised standards as described in the OECD Guidelines for Multinational Enterprises and the UN Guiding Principles on Business and Human Rights

The selection process is supported by continuous monitoring based on data from the ESG data provider Sustainalytics.

The EU Taxonomy establishes a principle of no significant harm, according to which taxonomy-compliant investments must not cause significant harm to the objectives of the EU Taxonomy and which is accompanied by specific EU criteria.

The "do no significant harm" principle applies only to those investments underlying the financial product that take into account the EU criteria for environmentally sustainable economic activities. The remaining part of this financial product has underlying investments that do not take account of the EU criteria for environmentally sustainable economic activities.

Any other sustainable investments must also not significantly harm any environmental or social objectives.

# aifm group



## How does this financial product consider principal adverse impacts on sustainability factors?

The fund manages negative consequences for sustainability factors by way of impact dialogues. The fund measures and considers the indicators of negative consequences for sustainability factors through a quantitative PAI tool provided by Datia.

Information about the fund's investments which is reported pursuant to the EU criteria (the taxonomy) will be made available in the annual report/full-year report for the fund pursuant to Article 11 (2g Annual report) (EU) 2019/2088.



#### What were the financial product's most important investments?

Largest investments	Sector	% assets	Country
	Mining		
Alcoa	company	4%	US
	Mining		
Anglo American	company	4%	LN
	Mining		
Antofagasta	company	4%	LN
	Mining		
Arconic	company	4%	US
	Mining		
ВНР	company	4%	US
	Mining		
Boliden	company	4%	SS
	Mining		
Freeport-McMoRan	company	4%	US
	Mining		
Lundin Mining	company	4%	CN
	Mining		
Norsk Hydro	company	4%	NO
	Mining		
Nucor	company	4%	US
	Mining		
Rio Tinto	company	4%	US
	Mining		
SSAB	company	4%	SS
	Mining		
Agnico Eagle Mines	company	4%	US
	Mining		
Albemarle	company	4%	US
	Mining		
Allkem/Arcadium	company	4%	AU
	Mining		
Cameco	company	4%	US
	Mining		
Franco Nevada	company	4%	US
	Mining		
Iluka Resources	company	4%	AU
	Mining		
Impala Platinum	company	4%	JSE
	Mining		
Livent/Arcadium	company	4%	US

The list includes the investments constituting the greatest proportion of the investments of the financial product during the reference period, which is: H1 2023

AIFM GROUP AB / AIFMGROUP.COM GREV TUREGATAN 20, STOCKHOLM LARMGATAN 50, KALMAR HOPPETS TORG 5, JÖNKÖPING



Mining		
company	4%	AU
Mining		
company	4%	US
Mining		
company	4%	US
Mining		
company	4%	US
Mining		
company	4%	US
	company Mining company Mining company Mining company Mining	Mining company 4% Mining company 4% Mining company 4% Mining company 4% Mining



#### What was the proportion of sustainability-related investments?

In accordance with the fund's overall strategy, the fund must invest at least 90% of its assets in transferable securities and fund units (<10%). At least 90% of the investments are considered sustainable investments.

H2 2022: Not applicable.

H1 2023: 98% sustainability-related investments.

H2 2023: 98% sustainability-related investments (Datia lacks data for all holdings and thus reports 89.95%).

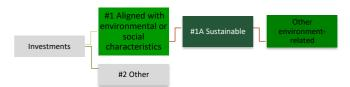
#### What was the asset allocation?

The fund is an industry fund that invests at least 90% in companies involved in the extraction and processing of elements with a particular focus on industrial and new technology metals such as iron/steel, copper, aluminium, zinc, lead, tin, lithium, nickel, cobalt, uranium, titanium, dysprosium, praseodymium, neodymium, tellurium, scandium, gallium, iridium, silicon, terbium, germanium, molybdenum, indium, chromium, rhodium, rhenium, platinum, palladium, silver, and gold.

The asset allocation was 98% mining companies and 2% liquid assets.

#1 Aligned with environmental or social characteristics, #1A Sustainable, Other environmental: The asset allocation in this area was 98%.

#2 Other: 2%



Asset allocation describes the share of investments in specific assets.

> AIFM GROUP AB / AIFMGROUP.COM GREV TUREGATAN 20, STOCKHOLM LARMGATAN 50, KALMAR HOPPETS TORG 5, JÖNKÖPING



**#1** Aligned with environmental or social characteristics includes the investments of the financial product used to attain the environmental or social characteristics promoted by the financial product.

**#2 Other** includes the remaining investments of the financial product which are neither aligned with the environmental or social characteristics, nor regarded as sustainable investments.

Category #1 Aligned with environmental or social characteristics includes:

- sub-category #1A Sustainable, which covers sustainable investments with environmental or social objectives.
- sub-category #IB Other environmental and or social characteristics, which covers investments aligned with the environmental or social characteristics that are not regarded as sustainable investments.
- In which economic sectors were the investments made?

100% of #1 above is in the primary sector (the primary sector of the economy includes all industry involved in the extraction and production of raw materials, such as mining).

# aifm group



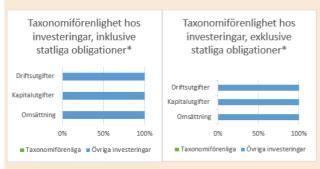
Taxonomy-aligned activities are expressed as a share of:

- sales, reflecting the current "greenness" of investee companies
- capital
  expenditure,
  showing the green
  investments made
  by investee
  companies, e.g.
  those relevant for
  a transition to a
  green economy
- operating expenditure, reflecting green operational activities of investee companies.

# To what extent were the sustainable investments with an environmental objective aligned with the EU Taxonomy?

According to the information provided by the data provider, Datia, no investments in the fund have been reported in accordance with the EU criteria <a href="text-accorder: 12ccorder: 2ccorder: 2cc

Diagrammen nedan visar i grönt procentandelen investeringar som var förenliga med EU-taxonomin. Eftersom det inte finns någon lämplig metodik för att avgöra hur taxonomiförenliga statliga obligationer är\*, visar den första grafen överensstämmelsen med avseende på alla den finansiella produktens investeringar, inklusive statliga obligationer, medan den andra grafen visar överensstämmelsen endast med avseende på de investeringar för den finansiella produkten som inte är statliga obligationer.



\*I dessa grafer avses med "statliga obligationer" samtliga exponeringar i statspapper

Commented [A2]: Se bilaga ENG Bild (ej redigerbar text)

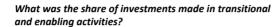


Enabling activities directly enable other operations to

Reference benchmarks are indexes to measure whether the financial product attains the environmental or social characteristics

that they

promote.



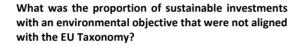
98% Enabling activities.

How did the percentage of investments that were aligned with the EU Taxonomy compare with previous reference periods?

H2 2022: 0% (no information from data provider)

H1 2023: 0% (no information from data provider)

H2 2023: 0% (no information from data provider)



The fund has no commitment to make sustainable investments in economic activities that are aligned with the taxonomy. Holdings in the fund are chosen primarily based on a return/risk perspective.

According to the information provided by the data provider, Datia, no investments in the fund have been reported in accordance with the EU criteria (taxonomy), and no investments are aligned with the EU Taxonomy.

What was the share of socially sustainable investments?

Not applicable.

What investments were included under "other", what was their purpose and were there any minimum environmental or social safeguards?

Only liquid assets are included in the category "#2 Other".

All holdings included under "#2 Other" comply with the standards set out in Article 18(1) (EU) 2019/2088.









sustainable investments with an environmental objective that do not take into account the criteria for environmentally sustainable economic activities under Regulation





What actions have been taken to meet the environmental or social characteristics during the reference period?

In addition to the companies' own development of their sustainability work, the fund has pursued impact dialogue to promote change at the companies with regard to, among other things, the environmental and social characteristics.



## How did this financial product perform compared to the benchmark?

Not applicable as no specific index has been selected as a benchmark to determine whether the fund complies with the environmental or social attributes it promotes.

• How does the reference benchmark differ from a broad market index?

Not applicable.

How did this financial product perform in terms of the sustainability indicators for determining the alignment of the reference benchmark with the environmental or social characteristics promoted?

Not applicable.

• How did this financial product perform compared to the benchmark?

Not applicable.

How did this financial product perform compared to the broad market index?

Not applicable.



# Signatures Kalmar, 26 April 2024 Johan Björkholm CEO Chairman of the Board Thomas Dahlin Board member Alf-Peter Svensson Board member Our auditor's report has been submitted as stated in our electronic signature. Öhrlings PricewaterhouseCoopers AB Yulia Zhuravel State Authorised Accountant

Principal auditor